

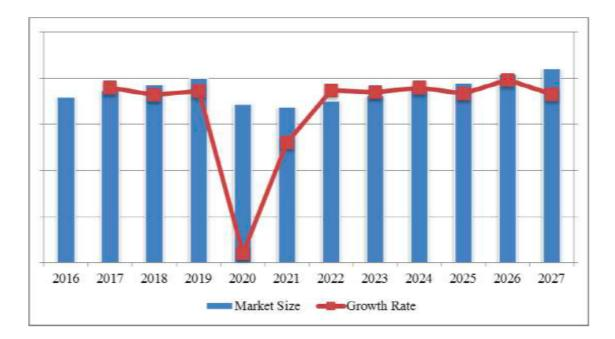
OGIS GmbH | glassglobal Group – Grafenberger Allee 277-287 - 40237 Düsseldorf (Germany)

#### 2022-2027 Global and Regional ARCHITECTURAL GLASS COATINGS Industry Status and Prospects Professional Market Research Report Standard Version

#### **Report Description**

The global ARCHITECTURAL GLASS COATINGS market is expected to reach US\$ XX Million by 2027, with a CAGR of XX% from 2022 to 2027, based on newly published report.

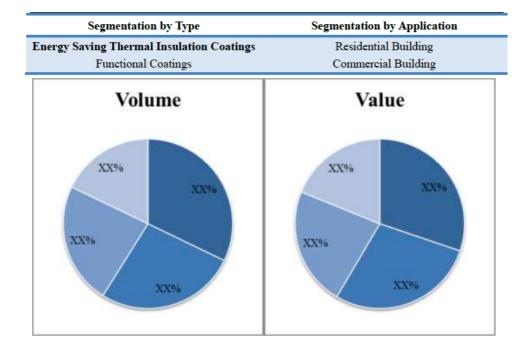
The prime objective of this report is to provide the insights on the post COVID-19 impact which will help market players in this field evaluate their business approaches. Also, this report covers market segmentation by major market vendors, types, applications/end users and geography(North America, East Asia, Europe, South Asia, Southeast Asia, Middle East, Africa, Oceania, South America).



OGIS GmbH | glassglobal Group Grafenberger Allee 277-287 40237 Düsseldorf, Germany Phone: +49 211 280733 0 Fax:

Managing Owner: Dipl.-Ing. André Ommer Internet, Email: http://www.glassglobal.com office@glassglobal.com Bank: Deutsche Bank Düsseldorf, Germany IBAN: DE63300700240636400400 BIX: DEUTDEDBDUE



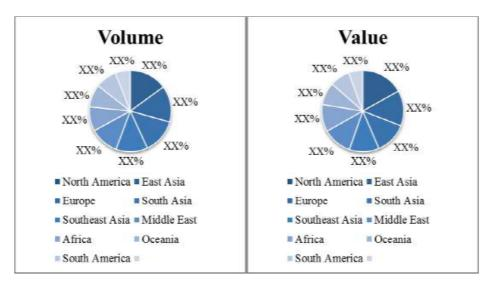


Key Market Players					
Ferro					
Schott					
AGC					
Arkema					
Vitro					
Fenzi					
Johnson Matthey					
KISHO					
BASF					
ICA					
Premium Coatings					
HONY					
UVCHEM					
ICD					
DECO GLAS					
FEW Chemicals					

Managing Owner: Dipl.-Ing. André Ommer Internet, Email: http://www.glassglobal.com office@glassglobal.com Bank: Deutsche Bank Düsseldorf, Germany IBAN: DE63300700240636400400 BIX: DEUTDEDBDUE







#### **Key Indicators Analyzed**

Market Players & Competitor Analysis: The report covers the key players of the industry including Company Profile, Product Specifications, Production Capacity/Sales, Revenue, Price and Gross Margin 2016-2027 & Sales with a thorough analysis of the market's competitive landscape and detailed information on vendors and comprehensive details of factors that will challenge the growth of major market vendors.

Global and Regional Market Analysis: The report includes Global & Regional market status and outlook 2016-2027. Further the report provides break down details about each region & countries covered in the report. Identifying its sales, sales volume & revenue forecast. With detailed analysis by types and applications.

Market Trends: Market key trends which include Increased Competition and Continuous Innovations.

Opportunities and Drivers: Identifying the Growing Demands and New Technology Porters Five Force Analysis: The report provides with the state of competition in industry depending on five basic forces: threat of new entrants, bargaining power of suppliers, bargaining power of buyers, threat of substitute products or services, and existing industry rivalry.

#### **Key Reasons to Purchase**

To gain insightful analyses of the market and have comprehensive understanding of the global market and its commercial landscape.

Assess the production processes, major issues, and solutions to mitigate the development risk. To understand the most affecting driving and restraining forces in the market and its impact in the global market.

Learn about the market strategies that are being adopted by leading respective organizations. To understand the future outlook and prospects for the market. Besides the standard structure reports, we also provide custom research according to specific requirements.

Managing Owner: Dipl.-Ing. André Ommer Internet, Email: http://www.glassglobal.com office@glassglobal.com Bank: Deutsche Bank Düsseldorf, Germany IBAN: DE63300700240636400400 BIX: DEUTDEDBDUE

glassglobal Group

Page 4

#### **Table of Content**

Chapter 1Industry Overview1.1Definition1.2Assumptions1.3Research Scope1.4Market Analysis by Regions1.4.1North America Market States and Outlook (2022-2027)1.5Global ARCHITECTURAL GLASS COATINGS Market Size Analysis from 2022 to 20271.5.1Global ARCHITECTURAL GLASS COATINGS Market Size Analysis from 2022 to 2027 by Consumption Volume1.5.2Global ARCHITECTURAL GLASS COATINGS Market Size Analysis from 2022 to 2027 by Consumption Volume1.5.3Global ARCHITECTURAL GLASS COATINGS Market Size Analysis from 2022 to 2027 by Value1.5.3Global ARCHITECTURAL GLASS COATINGS Price Trends Analysis from 2022 to 2027Chapter 2Global ARCHITECTURAL GLASS COATINGS Market Trends and Growth 2.12.1Market Top Trends2.2Market Drivers2.3Market Challenges2.4Porter's Five Forces Analysis2.5Market Growth Strategy2.6SWOT Analysis
<ul> <li>1.2 Assumptions</li> <li>1.3 Research Scope</li> <li>1.4 Market Analysis by Regions</li> <li>1.4.1 North America Market States and Outlook (2022-2027)</li> <li>1.5 Global ARCHITECTURAL GLASS COATINGS Market Size Analysis from 2022 to 2027</li> <li>1.5.1 Global ARCHITECTURAL GLASS COATINGS Market Size Analysis from 2022 to 2027 by Consumption Volume</li> <li>1.5.2 Global ARCHITECTURAL GLASS COATINGS Market Size Analysis from 2022 to 2027 by Value</li> <li>1.5.3 Global ARCHITECTURAL GLASS COATINGS Price Trends Analysis from 2022 to 2027</li> <li>Chapter 2 Global ARCHITECTURAL GLASS COATINGS Market Trends and Growth</li> <li>2.1 Market Top Trends</li> <li>2.2 Market Challenges</li> <li>2.4 Porter's Five Forces Analysis</li> <li>2.5 Market Growth Strategy</li> </ul>
<ul> <li>1.3 Research Scope</li> <li>1.4 Market Analysis by Regions</li> <li>1.4.1 North America Market States and Outlook (2022-2027)</li> <li>1.5 Global ARCHITECTURAL GLASS COATINGS Market Size Analysis from 2022 to 2027</li> <li>1.5.1 Global ARCHITECTURAL GLASS COATINGS Market Size Analysis from 2022 to 2027 by Consumption Volume</li> <li>1.5.2 Global ARCHITECTURAL GLASS COATINGS Market Size Analysis from 2022 to 2027 by Value</li> <li>1.5.3 Global ARCHITECTURAL GLASS COATINGS Price Trends Analysis from 2022 to 2027</li> <li>Chapter 2 Global ARCHITECTURAL GLASS COATINGS Market Trends and Growth</li> <li>2.1 Market Top Trends</li> <li>2.2 Market Drivers</li> <li>2.3 Market Challenges</li> <li>2.4 Porter's Five Forces Analysis</li> <li>2.5 Market Growth Strategy</li> </ul>
<ul> <li>1.4 Market Analysis by Regions</li> <li>1.4.1 North America Market States and Outlook (2022-2027)</li> <li>1.5 Global ARCHITECTURAL GLASS COATINGS Market Size Analysis from 2022 to 2027</li> <li>1.5.1 Global ARCHITECTURAL GLASS COATINGS Market Size Analysis from 2022 to 2027 by Consumption Volume</li> <li>1.5.2 Global ARCHITECTURAL GLASS COATINGS Market Size Analysis from 2022 to 2027 by Value</li> <li>1.5.3 Global ARCHITECTURAL GLASS COATINGS Price Trends Analysis from 2022 to 2027</li> <li>Chapter 2 Global ARCHITECTURAL GLASS COATINGS Market Trends and Growth</li> <li>2.1 Market Top Trends</li> <li>2.2 Market Drivers</li> <li>2.3 Market Challenges</li> <li>2.4 Porter's Five Forces Analysis</li> <li>2.5 Market Growth Strategy</li> </ul>
<ul> <li>1.4.1 North America Market States and Outlook (2022-2027)</li> <li>1.5 Global ARCHITECTURAL GLASS COATINGS Market Size Analysis from 2022 to 2027</li> <li>1.5.1 Global ARCHITECTURAL GLASS COATINGS Market Size Analysis from 2022 to 2027 by Consumption Volume</li> <li>1.5.2 Global ARCHITECTURAL GLASS COATINGS Market Size Analysis from 2022 to 2027 by Value</li> <li>1.5.3 Global ARCHITECTURAL GLASS COATINGS Price Trends Analysis from 2022 to 2027</li> <li>Chapter 2 Global ARCHITECTURAL GLASS COATINGS Market Trends and Growth</li> <li>2.1 Market Top Trends</li> <li>2.2 Market Drivers</li> <li>2.3 Market Challenges</li> <li>2.4 Porter's Five Forces Analysis</li> <li>2.5 Market Growth Strategy</li> </ul>
<ul> <li>1.5 Global ARCHITECTURAL GLASS COATINGS Market Size Analysis from 2022 to 2027</li> <li>1.5.1 Global ARCHITECTURAL GLASS COATINGS Market Size Analysis from 2022 to 2027 by Consumption Volume</li> <li>1.5.2 Global ARCHITECTURAL GLASS COATINGS Market Size Analysis from 2022 to 2027 by Value</li> <li>1.5.3 Global ARCHITECTURAL GLASS COATINGS Price Trends Analysis from 2022 to 2027</li> <li>Chapter 2 Global ARCHITECTURAL GLASS COATINGS Market Trends and Growth</li> <li>2.1 Market Top Trends</li> <li>2.2 Market Drivers</li> <li>2.3 Market Challenges</li> <li>2.4 Porter's Five Forces Analysis</li> <li>2.5 Market Growth Strategy</li> </ul>
to 20271.5.1Global ARCHITECTURAL GLASS COATINGS Market Size Analysis from 2022 to 2027 by Consumption Volume1.5.2Global ARCHITECTURAL GLASS COATINGS Market Size Analysis from 2022 to 2027 by Value1.5.3Global ARCHITECTURAL GLASS COATINGS Price Trends Analysis from 2022 to 2027Chapter 2Global ARCHITECTURAL GLASS COATINGS Market Trends and Growth2.1Market Top Trends2.2Market Drivers2.3Market Challenges2.4Porter's Five Forces Analysis2.5Market Growth Strategy
<ul> <li>1.5.1 Global ARCHITECTURAL GLASS COATINGS Market Size Analysis from 2022 to 2027 by Consumption Volume</li> <li>1.5.2 Global ARCHITECTURAL GLASS COATINGS Market Size Analysis from 2022 to 2027 by Value</li> <li>1.5.3 Global ARCHITECTURAL GLASS COATINGS Price Trends Analysis from 2022 to 2027</li> <li>Chapter 2 Global ARCHITECTURAL GLASS COATINGS Market Trends and Growth</li> <li>2.1 Market Top Trends</li> <li>2.2 Market Drivers</li> <li>2.3 Market Challenges</li> <li>2.4 Porter's Five Forces Analysis</li> <li>2.5 Market Growth Strategy</li> </ul>
<ul> <li>2022 to 2027 by Consumption Volume</li> <li>1.5.2 Global ARCHITECTURAL GLASS COATINGS Market Size Analysis from 2022 to 2027 by Value</li> <li>1.5.3 Global ARCHITECTURAL GLASS COATINGS Price Trends Analysis from 2022 to 2027</li> <li>Chapter 2 Global ARCHITECTURAL GLASS COATINGS Market Trends and Growth</li> <li>2.1 Market Top Trends</li> <li>2.2 Market Drivers</li> <li>2.3 Market Challenges</li> <li>2.4 Porter's Five Forces Analysis</li> <li>2.5 Market Growth Strategy</li> </ul>
<ul> <li>1.5.2 Global ARCHITECTURAL GLASS COATINGS Market Size Analysis from 2022 to 2027 by Value</li> <li>1.5.3 Global ARCHITECTURAL GLASS COATINGS Price Trends Analysis from 2022 to 2027</li> <li>Chapter 2 Global ARCHITECTURAL GLASS COATINGS Market Trends and Growth</li> <li>2.1 Market Top Trends</li> <li>2.2 Market Drivers</li> <li>2.3 Market Challenges</li> <li>2.4 Porter's Five Forces Analysis</li> <li>2.5 Market Growth Strategy</li> </ul>
2022 to 2027 by Value1.5.3Global ARCHITECTURAL GLASS COATINGS Price Trends Analysis from 2022 to 2027Chapter 2Global ARCHITECTURAL GLASS COATINGS Market Trends and Growth2.1Market Top Trends2.2Market Drivers2.3Market Challenges2.4Porter's Five Forces Analysis2.5Market Growth Strategy
<ul> <li>1.5.3 Global ARCHITECTURAL GLASS COATINGS Price Trends Analysis from 2022 to 2027</li> <li>Chapter 2 Global ARCHITECTURAL GLASS COATINGS Market Trends and Growth</li> <li>2.1 Market Top Trends</li> <li>2.2 Market Drivers</li> <li>2.3 Market Challenges</li> <li>2.4 Porter's Five Forces Analysis</li> <li>2.5 Market Growth Strategy</li> </ul>
2022 to 2027         Chapter 2       Global ARCHITECTURAL GLASS COATINGS Market Trends and Growth         2.1       Market Top Trends         2.2       Market Drivers         2.3       Market Challenges         2.4       Porter's Five Forces Analysis         2.5       Market Growth Strategy
<ul> <li>Chapter 2 Global ARCHITECTURAL GLASS COATINGS Market Trends and Growth</li> <li>2.1 Market Top Trends</li> <li>2.2 Market Drivers</li> <li>2.3 Market Challenges</li> <li>2.4 Porter's Five Forces Analysis</li> <li>2.5 Market Growth Strategy</li> </ul>
<ul> <li>2.1 Market Top Trends</li> <li>2.2 Market Drivers</li> <li>2.3 Market Challenges</li> <li>2.4 Porter's Five Forces Analysis</li> <li>2.5 Market Growth Strategy</li> </ul>
<ul> <li>2.1 Market Top Trends</li> <li>2.2 Market Drivers</li> <li>2.3 Market Challenges</li> <li>2.4 Porter's Five Forces Analysis</li> <li>2.5 Market Growth Strategy</li> </ul>
<ul> <li>2.2 Market Drivers</li> <li>2.3 Market Challenges</li> <li>2.4 Porter's Five Forces Analysis</li> <li>2.5 Market Growth Strategy</li> </ul>
<ul> <li>2.3 Market Challenges</li> <li>2.4 Porter's Five Forces Analysis</li> <li>2.5 Market Growth Strategy</li> </ul>
<ul><li>2.4 Porter's Five Forces Analysis</li><li>2.5 Market Growth Strategy</li></ul>
2.5 Market Growth Strategy
2.6 SWOT Analysis
Chapter 3 Company Profiles and Key Figures in ARCHITECTURAL GLASS COATINGS Business
3.1.1 Company Profile
3.1.2 Ferro ARCHITECTURAL GLASS COATINGS Product Specification
3.1.3 Ferro ARCHITECTURAL GLASS COATINGS Production Capacity,
Revenue, Price and Gross Margin (2016-2021)
Chapter 4 Global ARCHITECTURAL GLASS COATINGS Market Competition by Types, Applications,
and Top Regions (2016-2021)
4.1 Global ARCHITECTURAL GLASS COATINGS (Volume and Value) by Type
4.1.1 Global ARCHITECTURAL GLASS COATINGS Consumption and Market
Share by Type (2016-2021)
4.1.2 Global ARCHITECTURAL GLASS COATINGS Revenue and Market Share
by Type (2016-2021)
4.2 Global ARCHITECTURAL GLASS COATINGS (Volume and Value) by
Application
4.2.1 Global ARCHITECTURAL GLASS COATINGS Consumption and Market
Share by Application (2016-2021)
4.2.2 Global ARCHITECTURAL GLASS COATINGS Revenue and Market Share
by Application (2016-2021)
4.3 Global ARCHITECTURAL GLASS COATINGS (Volume and Value) by Regions
4.3.1 Global ARCHITECTURAL GLASS COATINGS Consumption and Market
Share by Regions (2016-2021)
4.3.2 Global ARCHITECTURAL GLASS COATINGS Revenue and Market Share

4.3.2 Global ARCHITECTURAL GLASS COATINGS Revenue and Market Share by Regions (2016-2021)



Chapter 5 5.1 5.1.1 5.1.2 5.2 5.2.1 5.2.2	Global and Regional ARCHITECTURAL GLASS COATINGS Production Market Analysis (2016-2021) Global Production Market Analysis 2016-2021 Global Capacity, Production, Capacity Utilization Rate, Ex-Factory Price, Revenue, Cost, Gross and Gross Margin Analysis 2016-2021 Major Manufacturers Performance and Market Share Regional Production Market Analysis 2016-2021 Regional Market Performance and Market Share North America Market
Chapter 6 6.1 6.2	Global and Regional ARCHITECTURAL GLASS COATINGS Sales, Consumption, Export, Import Analysis (2016-2021) Global ARCHITECTURAL GLASS COATINGS Consumption by Regions (2016-2021) North America ARCHITECTURAL GLASS COATINGS Sales, Consumption, Export, Import (2016-2021)
Chapter 7	North America ARCHITECTURAL GLASS COATINGS Market Analysis by Types, Applica- tions, and Top Countries (2016-2021)
7.1	North America ARCHITECTURAL GLASS COATINGS Consumption and Value
7.2	Analysis North America ARCHITECTURAL GLASS COATINGS Consumption Volume by
7.3	Types North America ARCHITECTURAL GLASS COATINGS Consumption Structure by Application
7.4	North America ARCHITECTURAL GLASS COATINGS Consumption by Top Countries
7.4.1	United States ARCHITECTURAL GLASS COATINGS Consumption Volume
7.4.2	from 2016 to 2021 Canada ARCHITECTURAL GLASS COATINGS Consumption Volume from 2016 to 2021
7.4.3	Mexico ARCHITECTURAL GLASS COATINGS Consumption Volume from 2016 to 2021
Chapter 11 Chapter 12 Chapter 13 Chapter 14	South Asia Southeast Asia Middle East Africa
Chapter 16	Global ARCHITECTURAL GLASS COATINGS Market Forecast by Types, Applications,
16.1	and Top Regions (2022-2027) Global ARCHITECTURAL GLASS COATINGS Consumption Volume, Revenue
16.1.1	and Price Forecast (2022-2027) Global ARCHITECTURAL GLASS COATINGS Consumption Volume and
16.1.2	Growth Rate Forecast (2022-2027) Global ARCHITECTURAL GLASS COATINGS Value and Growth Rate Forecast (2022-2027)
16.2	Global ARCHITECTURAL GLASS COATINGS Consumption Volume, Value and
16.2.1	Growth Rate Forecast by Region (2022-2027) Global ARCHITECTURAL GLASS COATINGS Consumption Volume and Growth Rate Forecast by Regions (2022-2027)

Internet, Email: http://www.glassglobal.com office@glassglobal.com Bank: Deutsche Bank Düsseldorf, Germany IBAN: DE63300700240636400400 BIX: DEUTDEDBDUE



- 16.2.2 Global ARCHITECTURAL GLASS COATINGS Value and Growth Rate Forecast by Regions (2022-2027)
- 16.2.3 North America ARCHITECTURAL GLASS COATINGS Consumption Volume, Revenue and Growth Rate Forecast (2022-2027)
- 16.3 Global ARCHITECTURAL GLASS COATINGS Consumption Volume, Revenue and Price Forecast by Type (2022-2027)
- 16.3.1 Global ARCHITECTURAL GLASS COATINGS Consumption Forecast by Type (2022-2027)
- 16.3.2 Global ARCHITECTURAL GLASS COATINGS Revenue Forecast by Type (2022-2027)
- 16.3.3 Global ARCHITECTURAL GLASS COATINGS Price Forecast by Type (2022-2027)
- 16.4 Global ARCHITECTURAL GLASS COATINGS Consumption Volume Forecast by Application (2022-2027)
- 16.5 ARCHITECTURAL GLASS COATINGS Market Forecast Under COVID-19
- Chapter 17 Global ARCHITECTURAL GLASS COATINGS Marketing Channel, Distributors, Customers and Supply Chain
- 17.1 Marketing Channel
- 17.2 ARCHITECTURAL GLASS COATINGS Distributors List
- 17.3 ARCHITECTURAL GLASS COATINGS Customers
- 17.4 ARCHITECTURAL GLASS COATINGS Supply Chain Analysis

Chapter 18 Conclusions

Research Methodology

OGIS GmbH | glassglobal Group Grafenberger Allee 277-287 40237 Düsseldorf, Germany Phone: +49 211 280733 0 Fax: +49 211 280733 22

Managing Owner: Dipl.-Ing. André Ommer Internet, Email: http://www.glassglobal.com office@glassglobal.com Bank: Deutsche Bank Düsseldorf, Germany IBAN: DE63300700240636400400 BIX: DEUTDEDBDUE



#### List of Tables and Figures

- Figure North America ARCHITECTURAL GLASS COATINGS Revenue (\$) and Growth Rate (2022-2027)
- Figure United States ARCHITECTURAL GLASS COATINGS Revenue (\$) and Growth Rate (2022-2027)
- Figure Canada ARCHITECTURAL GLASS COATINGS Revenue (\$) and Growth Rate (2022-2027)
- Figure Mexico ARCHITECTURAL GLASS COATINGS Revenue (\$) and Growth Rate (2022-2027)
- Figure Global ARCHITECTURAL GLASS COATINGS Market Size Analysis from 2022 to 2027 by Consumption Volume
- Figure Global ARCHITECTURAL GLASS COATINGS Market Size Analysis from 2022 to 2027 by Value
- Table Global ARCHITECTURAL GLASS COATINGS Price Trends Analysis from 2022 to 2027
- Table Market Top Trends
- Table Key Drivers: Impact Analysis
- Table Key Challenges
- Table Porter's Five Forces Analysis
- Table ARCHITECTURAL GLASS COATINGS Market Growth Strategy
- Table ARCHITECTURAL GLASS COATINGS SWOT Analysis
- Ferro ARCHITECTURAL GLASS COATINGS Product Specification
- Ferro ARCHITECTURAL GLASS COATINGS Production Capacity, Revenue, Price and Gross Margin (2016-2021)
- Table Global ARCHITECTURAL GLASS COATINGS Consumption and Market Share by Type (2016-2021)
- Table Global ARCHITECTURAL GLASS COATINGS Revenue and Market Share by Type (2016-2021)
- Table Global ARCHITECTURAL GLASS COATINGS Consumption and Market Share by Application (2016-2021)
- Table Global ARCHITECTURAL GLASS COATINGS Revenue and Market Share by Application (2016-2021)
- Table Global ARCHITECTURAL GLASS COATINGS Consumption and Market Share by Regions (2016-2021)
- Table Global ARCHITECTURAL GLASS COATINGS Revenue and Market Share by Regions (2016-2021)
- Table 2016-2021 Capacity, Production, Capacity Utilization Rate, Ex-Factory Price, Revenue, Cost, Gross and Gross Margin
- Figure 2016-2021 Capacity, Production and Growth Rate
- Figure 2016-2021 Revenue and Growth Rate
- Table 2016-2021 Major Manufacturers Capacity and Total Capacity
- Table 2016-2021 Major Manufacturers Capacity Market Share
- Table 2016-2021 Major Manufacturers Production and Total Production
- Table 2016-2021 Major Manufacturers Production Market Share
- Table 2016-2021 Major Manufacturers Revenue and Total Revenue
- Table 2016-2021 Major Manufacturers Revenue Market Share
- Table 2016-2021 Regional Market Capacity and Market Share
- Table 2016-2021 Regional Market Production and Market Share
- Table 2016-2021 Regional Market Revenue and Market Share
- Table 2016-2021 Capacity, Production, Capacity Utilization Rate, Ex-Factory Price, Revenue, Cost, Gross and Gross Margin

OGIS GmbH | glassglobal Group Grafenberger Allee 277-287 40237 Düsseldorf, Germany Phone: +49 211 280733 0 Fax: +49 211 280733 22

Managing Owner: Dipl.-Ing. André Ommer Internet, Email: http://www.glassglobal.com office@glassglobal.com Bank: Deutsche Bank Düsseldorf, Germany IBAN: DE63300700240636400400 BIX: DEUTDEDBDUE



- Figure 2016-2021 Capacity, Production and Growth Rate
- Figure 2016-2021 Revenue and Growth Rate
- Table Global ARCHITECTURAL GLASS COATINGS Consumption by Regions (2016-2021)
- Figure Global ARCHITECTURAL GLASS COATINGS Consumption Share by Regions 2021
- Table North America ARCHITECTURAL GLASS COATINGS Sales, Consumption, Export, Import (2016-2021)
- Figure North America ARCHITECTURAL GLASS COATINGS Consumption and Growth Rate (2016-2021)
- Figure North America ARCHITECTURAL GLASS COATINGS Revenue and Growth Rate (2016-2021)
- Table North America ARCHITECTURAL GLASS COATINGS Sales Price Analysis (2016-2021)
- Table North America ARCHITECTURAL GLASS COATINGS Consumption Volume by
  Types
- Table North America ARCHITECTURAL GLASS COATINGS Consumption Structure by
   Application
- Table North America ARCHITECTURAL GLASS COATINGS Consumption by Top
  Countries
- Figure United States ARCHITECTURAL GLASS COATINGS Consumption Volume from
  2016 to 2021
- Figure Canada ARCHITECTURAL GLASS COATINGS Consumption Volume from 2016 to 2021
- Figure Mexico ARCHITECTURAL GLASS COATINGS Consumption Volume from 2016 to 2021
- Figure Global ARCHITECTURAL GLASS COATINGS Consumption Volume and Growth Rate Forecast (2022-2027)
- Figure Global ARCHITECTURAL GLASS COATINGS Value and Growth Rate Forecast (2022-2027)
- Table Global ARCHITECTURAL GLASS COATINGS Consumption Volume Forecast by Regions (2022-2027)
- Table Global ARCHITECTURAL GLASS COATINGS Value Forecast by Regions (2022-2027)
- Figure North America ARCHITECTURAL GLASS COATINGS Consumption and Growth Rate Forecast (2022-2027)
- Figure North America ARCHITECTURAL GLASS COATINGS Value and Growth Rate Forecast (2022-2027)
- Figure United States ARCHITECTURAL GLASS COATINGS Consumption and Growth Rate Forecast (2022-2027)
- Figure United States ARCHITECTURAL GLASS COATINGS Value and Growth Rate Forecast (2022-2027)
- Figure Canada ARCHITECTURAL GLASS COATINGS Consumption and Growth Rate Forecast (2022-2027)
- Figure Canada ARCHITECTURAL GLASS COATINGS Value and Growth Rate Forecast (2022-2027)
- Figure Mexico ARCHITECTURAL GLASS COATINGS Consumption and Growth Rate Forecast (2022-2027)
- Figure Mexico ARCHITECTURAL GLASS COATINGS Value and Growth Rate Forecast (2022-2027)
- Table Global ARCHITECTURAL GLASS COATINGS Consumption Forecast by Type
   (2022-2027)

Internet, Email: http://www.glassglobal.com office@glassglobal.com



- Table Global ARCHITECTURAL GLASS COATINGS Revenue Forecast by Type
   (2022-2027)
- Figure Global ARCHITECTURAL GLASS COATINGS Price Forecast by Type (2022-2027)
- Table Global ARCHITECTURAL GLASS COATINGS Consumption Volume Forecast by Application (2022-2027)
- Figure Channels of Distribution
- Table ARCHITECTURAL GLASS COATINGS Distributors List
- Figure Distributors Profiles
- Table ARCHITECTURAL GLASS COATINGS Customers List
- Figure ARCHITECTURAL GLASS COATINGS Supply Chain Analysis

Managing Owner: Dipl.-Ing. André Ommer Internet, Email: http://www.glassglobal.com office@glassglobal.com Bank: Deutsche Bank Düsseldorf, Germany IBAN: DE63300700240636400400 BIX: DEUTDEDBDUE



#### 1.1 Definition

After several months' work, the research team newly published the latest version ARCHITECTURAL GLASS COATINGS market report.

The key players considered in this report are like Ferro and Schott, etc. These vendors have employed various strategies to expand their product and application offerings, global footprint, and augment their market share.

To calculate the market size, the report considers the revenue generated from the following segments such as Energy Saving Thermal Insulation Coatings, Functional Coatings, etc. Also segmented the market on the basis of Application that include Residential Building, Commercial Building, etc.

In terms of regional distribution, the report takes the North America, East Asia, Europe, South Asia, Southeast Asia, Middle East, Africa, Oceania, South America and Rest of the World.

#### 1.2 Assumptions

In this report, production (shipments)/capacity, sales and consumption are analyzed both for volume and value.

Production (shipments)/capacity are analyzed by company, by region, sales are analyzed by company, by region, consumption is analyzed by region, by country. The gap between production volume and sales volume are the stock in the suppliers (producers)

side, the gap between sales volume and consumption volume are the stock in the resellers side.

## 1.3 Research Scope

This report analyzed the ARCHITECTURAL GLASS COATINGS industry, we took the companies who mainly provide ARCHITECTURAL GLASS COATINGS product and related service (if any) into consideration.

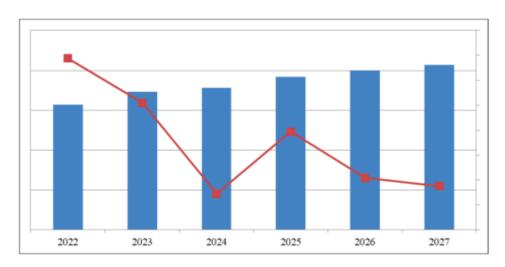
Data and information by company, by region, by country, by type, by application are provided. Supply, sales, demand, price, import, export, consumption and etc. major index are analyzed in this report.

Bank: Deutsche Bank Düsseldorf, Germany IBAN: DE63300700240636400400 BIX: DEUTDEDBDUE



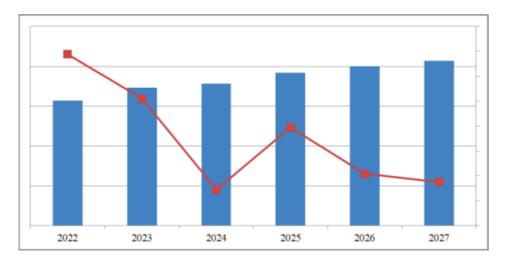
# 1.4.1 North America Market States and Outlook (2022-2027)

Figure North America ARCHITECTURAL GLASS COATINGS Revenue (\$) and Growth Rate (2022-2027)



# 1.4.1.2 Canada Market States and Outlook (2022-2027)

Figure Canada ARCHITECTURAL GLASS COATINGS Revenue (\$) and Growth Rate (2022-2027)



OGIS GmbH | glassglobal Group Grafenberger Allee 277-287 40237 Düsseldorf, Germany Phone: +49 211 280733 0 Fax: +49 211 280733 22

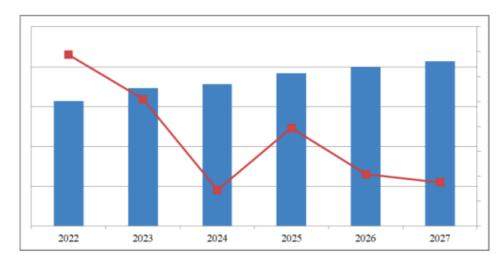
Managing Owner: Dipl.-Ing. André Ommer Internet, Email: http://www.glassglobal.com office@glassglobal.com

Bank: Deutsche Bank Düsseldorf, Germany IBAN: DE63300700240636400400 BIX: DEUTDEDBDUE



## 1.5.1 Global ARCHITECTURAL GLASS COATINGS Market Size Analysis from 2022 to 2027 by Consumption Volume

Figure Global ARCHITECTURAL GLASS COATINGS Market Size Analysis from 2022 to 2027 by Consumption Volume



## 1.5.3 Global ARCHITECTURAL GLASS COATINGS Price Trends Analysis from 2022 to 2027

Table Global ARCHITECTURAL GLASS COATINGS Price Trends Analysis from 2022 to 2027

	2016	2017	2018	2019	2020	2021
Consumption Volume (Volume)	XX	XX	XX	XX	XX	XX
Consumption Price (\$/Volume)	XX	XX	XX	XX	XX	XX
Consumption Value (\$)	XX	XX	XX	XX	XX	XX

OGIS GmbH | glassglobal Group Grafenberger Allee 277-287 40237 Düsseldorf, Germany Phone: +49 211 280733 0 Fax: +49 211 280733 22

Managing Owner: Dipl.-Ing. André Ommer Internet, Email: http://www.glassglobal.com office@glassglobal.com Bank: Deutsche Bank Düsseldorf, Germany IBAN: DE63300700240636400400 BIX: DEUTDEDBDUE



# 2.2 Market Drivers

Table Key Drivers: Impact Analysis

DRIVERS	D1: D2: D3:			
Drivers	Short Term	Medium Term	Long Term	
Drivers	(1-2 years)	(3-4 years)	(5 years)	
D1	Medium	High	High	
D2	High	Medium	Medium	

## 2.4 Porter's Five Forces Analysis

This section examines the ARCHITECTURAL GLASS COATINGS market from five different perspectives, namely, competitive rivalry in the industry, the threat of new entrants, bargaining power of suppliers, bargaining power of buyers, and the threat of substitutes. The industrial trends give a detailed review of the situation of the market players and their position in the ARCHITECTURAL GLASS COATINGS. The factors affecting their position are examined to understand the opportunities and threats to the players.

# 2.6 SWOT Analysis

Table ARCHITECTURAL GLASS COATINGS SWOT Analysis

SWOT Analysis Description

Managing Owner: Dipl.-Ing. André Ommer Internet, Email: http://www.glassglobal.com office@glassglobal.com Bank: Deutsche Bank Düsseldorf, Germany IBAN: DE63300700240636400400 BIX: DEUTDEDBDUE



# 4.2.2 Global ARCHITECTURAL GLASS COATINGS Revenue and Market Share by Application (2016-2021)

Table Global ARCHITECTURAL GLASS COATINGS Revenue and Market Share by Application (2016-2021)

	2016	2017	2018	2019	2020	2021
<b>Residential Building</b>	XX	XX	XX	XX	XX	XX
<b>Commercial Building</b>	XX	XX	XX	XX	XX	XX
	XX	XX	XX	XX	XX	XX
Total	XX	XX	XX	XX	XX	XX

## 4.3.1 Global ARCHITECTURAL GLASS COATINGS Consumption and Market Share by Regions (2016-2021)

Table Global ARCHITECTURAL GLASS COATINGS Consumption and Market Share by Regions (2016-2021)

	2016	2017	2018	2019	2020	2021
North America	XX	XX	XX	XX	XX	XX
East Asia	XX	XX	XX	XX	XX	XX
Europe	XX	XX	XX	XX	XX	XX
South Asia	XX	XX	XX	XX	XX	XX
Southeast Asia	XX	XX	XX	XX	XX	XX
Middle East	XX	XX	XX	XX	XX	XX
Africa	XX	XX	XX	XX	XX	XX
Oceania	XX	XX	XX	XX	XX	XX
South America	XX	XX	XX	XX	XX	XX
Rest of the World	XX	XX	XX	XX	XX	XX
Total	XX	XX	XX	XX	XX	XX
	-					

Managing Owner: Dipl.-Ing. André Ommer Internet, Email: http://www.glassglobal.com office@glassglobal.com Bank: Deutsche Bank Düsseldorf, Germany IBAN: DE63300700240636400400 BIX: DEUTDEDBDUE

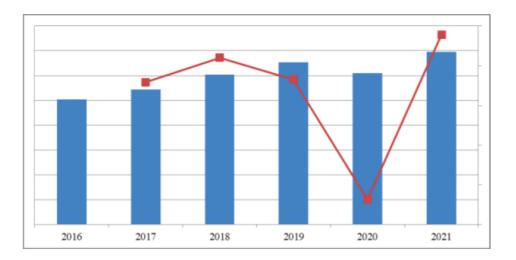


#### 5.2.2.1 2016-2021 Capacity, Production, Capacity Utilization Rate, Ex-Factory Price, Revenue, Cost, Gross, Gross Margin Analysis

Table 2016-2021 Capacity, Production, Capacity Utilization Rate, Ex-Factory Price, Revenue, Cost, Gross and Gross Margin

	2016	2017	2018	2019	2020	2021
Capacity (Volume)	XX	XX	XX	XX	XX	XX
Production (Volume)	XX	XX	XX	XX	XX	XX
Capacity Utilization Rate	XX%	XX%	XX%	XX%	XX%	XX%
Ex-Factory Price (\$/Volume)	XX	XX	XX	XX	XX	XX
Revenue (\$)	XX	XX	XX	XX	XX	XX
Cost (\$/Volume)	XX	XX	XX	XX	XX	XX
Gross (\$/Volume)	XX	XX	XX	XX	XX	XX
Gross Margin	XX%	XX%	XX%	XX%	XX%	XX%

#### Figure 2016-2021 Capacity, Production and Growth Rate



OGIS GmbH | glassglobal Group Grafenberger Allee 277-287 40237 Düsseldorf, Germany Phone: +49 211 280733 0 Fax: +49 211 280733 22

Managing Owner: Dipl.-Ing. André Ommer Internet, Email: http://www.glassglobal.com office@glassglobal.com Bank: Deutsche Bank Düsseldorf, Germany IBAN: DE63300700240636400400 BIX: DEUTDEDBDUE

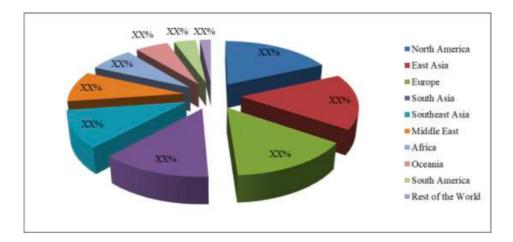


## 6.1 Global ARCHITECTURAL GLASS COATINGS Consumption by Regions (2016-2021)

Table Global ARCHITECTURAL GLASS COATINGS Consumption by Regions (2016-2021)

	2016	2017	2018	2019	2020	2021
North America	XX	XX	XX	XX	XX	XX
East Asia	XX	XX	XX	XX	XX	XX
Europe	XX	XX	XX	XX	XX	XX
South Asia	XX	XX	XX	XX	XX	XX
Southeast Asia	XX	XX	XX	XX	XX	XX
Middle East	XX	XX	XX	XX	XX	XX
Africa	XX	XX	XX	XX	XX	XX
Oceania	XX	XX	XX	XX	XX	XX
South America	XX	XX	XX	XX	XX	XX
Rest of the World	XX	XX	XX	XX	XX	XX
Total	XX	XX	XX	XX	XX	XX

Figure Global ARCHITECTURAL GLASS COATINGS Consumption Share by Regions 2021

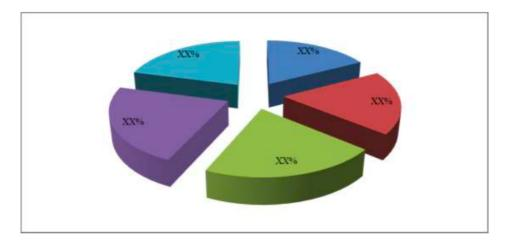


Managing Owner: Dipl.-Ing. André Ommer Internet, Email: http://www.glassglobal.com office@glassglobal.com Bank: Deutsche Bank Düsseldorf, Germany IBAN: DE63300700240636400400 BIX: DEUTDEDBDUE



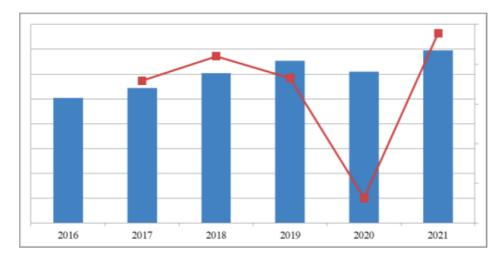
# 7.2 North America ARCHITECTURAL GLASS COATINGS Consumption Volume by Types

Table North America ARCHITECTURAL GLASS COATINGS Consumption Volume by Types



## 7.4.1 United States ARCHITECTURAL GLASS COATINGS Consumption Volume from 2016 to 2021

Figure United States ARCHITECTURAL GLASS COATINGS Consumption Volume from 2016 to 2021



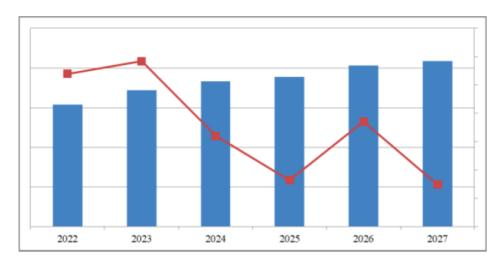
Managing Owner: Dipl.-Ing. André Ommer Internet, Email: http://www.glassglobal.com office@glassglobal.com

Bank: Deutsche Bank Düsseldorf, Germany IBAN: DE63300700240636400400 BIX: DEUTDEDBDUE



# 16.1.1 Global ARCHITECTURAL GLASS COATINGS Consumption Volume and Growth Rate Forecast (2022-2027)

Figure Global ARCHITECTURAL GLASS COATINGS Consumption Volume and Growth Rate Forecast (2022-2027)



## 16.2.1 Global ARCHITECTURAL GLASS COATINGS Consumption Volume and Growth Rate Forecast by Regions (2022-2027)

Table Global ARCHITECTURAL GLASS COATINGS Consumption Volume Forecast by Regions (2022-2027)

	2022	2023	2024	2025	2026	2027
North America	XX	XX	XX	XX	XX	XX
East Asia	XX	XX	XX	XX	XX	XX
Europe	XX	XX	XX	XX	XX	XX
South Asia	XX	XX	XX	XX	XX	XX
Southeast Asia	XX	XX	XX	XX	XX	XX
Middle East	XX	XX	XX	XX	XX	XX
Africa	XX	XX	XX	XX	XX	XX
Oceania	XX	XX	XX	XX	XX	XX
South America	XX	XX	XX	XX	XX	XX
Rest of the World	XX	XX	XX	XX	XX	XX
Total	XX	XX	XX	XX	XX	XX

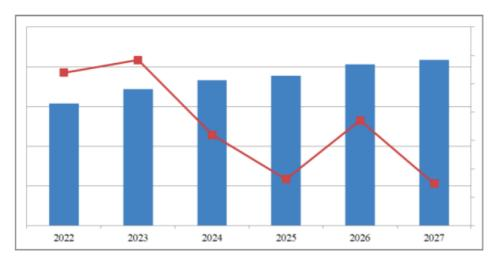
OGIS GmbH | glassglobal Group Grafenberger Allee 277-287 40237 Düsseldorf, Germany Phone: +49 211 280733 0 Fax: +49 211 280733 22

Managing Owner: Dipl.-Ing. André Ommer Internet, Email: http://www.glassglobal.com office@glassglobal.com Bank: Deutsche Bank Düsseldorf, Germany IBAN: DE63300700240636400400 BIX: DEUTDEDBDUE



# 16.3.3 Global ARCHITECTURAL GLASS COATINGS Price Forecast by Type (2022-2027)

Figure Global ARCHITECTURAL GLASS COATINGS Price Forecast by Type (2022-2027)



## 16.4 Global ARCHITECTURAL GLASS COATINGS Consumption Volume Forecast by Application (2022-2027)

Table Global ARCHITECTURAL GLASS COATINGS Consumption Volume Forecast by Application (2022-2027)

	2022	2023	2024	2025	2026	2027
<b>Residential Building</b>	XX	XX	XX	XX	XX	XX
<b>Commercial Building</b>	XX	XX	XX	XX	XX	XX
	XX	XX	XX	XX	XX	XX
Total	XX	XX	XX	XX	XX	XX

Managing Owner: Dipl.-Ing. André Ommer Internet, Email: http://www.glassglobal.com office@glassglobal.com Bank: Deutsche Bank Düsseldorf, Germany IBAN: DE63300700240636400400 BIX: DEUTDEDBDUE

glassglobal Group

Page 20

#### 17.1 Marketing Channel

A distribution channel refers to the flow of business that occurs between a Market Player and a consumer. It is the path that a transaction follows. Distributors are the intermediaries that deliver and house products for producers to sell to retailers. These channels can be relatively simple or increasingly complex.

The producer sells a product to a consumer directly, without any assistance from any of the intermediaries. In case of a direct chain of distribution, there can be computer sales or mail order or face-to-face sales but there can't be any sort of distributor except the original producer. A direct channel of distribution says an E-Commerce portal and delivery has various benefits. A web-based selling has very low overhead and provides your product publicity at a global level. Due to the absence of any intermediaries to share the profits, the direct distribution channels generally have a higher profit than the indirect distribution channels. An E-Commerce portal is very convenient and is available round the clock for its customers. A number of customers also appreciate the opportunity to provide profits to producers and artists directly. Due to these reasons, we are witnessing a huge surge in the E-Commerce space.

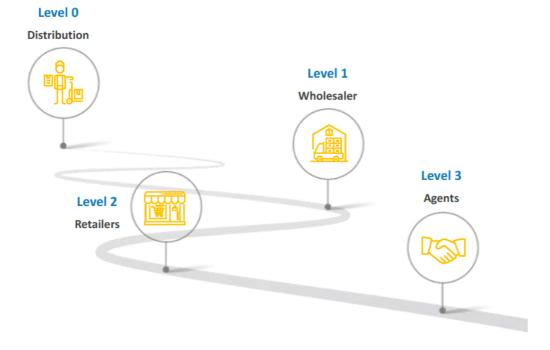
The most generic disadvantage of a direct distribution channel is its inability to compete with the high geographical reach and huge business volume of an indirect distribution channel which involves major wholesalers and retailers. Although players like Amazon, E-bay, Alibaba and Flipkart are increasingly expanding and serving new markets every day Last Mile Delivery for remote areas still remain a big challenge for them to encounter.

The companies do provide Free Shipping for a lot of products and for orders over the minimum limit but still not all products are exempted from the delivery charge which tends to fend away the customers. The indirect channel incorporates intermediaries into the sales flow. There are four levels that break down the flow between Market Players and consumers. When looking to expand into new markets or switch up your distribution strategy, you need to know the different levels of distribution.

OGIS GmbH | glassglobal Group Grafenberger Allee 277-287 40237 Düsseldorf, Germany Phone: +49 211 280733 0 Fax: +49 211 280733 22 Managing Owner: Dipl.-Ing. André Ommer Internet, Email: http://www.glassglobal.com office@glassglobal.com Bank: Deutsche Bank Düsseldorf, Germany IBAN: DE63300700240636400400 BIX: DEUTDEDBDUE



# Figure Channels of Distribution



Level Zero: A level zero distribution channel is the simplest. It involves a direct sale from Market Players to consumers with no intermediary.

Level One: A level one channel has one intermediary as the middleman between the producer and consumer. An example is a retailer between Market Player and consumer.

Level Two: When thinking about levels, associate the number to the number of intermediaries. In this case, a level two channel involves two intermediaries between producer and consumer. An example here would be a wholesaler selling to a retailer who then sells to the consumer.

Level Three: Here's where an agent or broker comes in. Agents work on behalf of companies and deal primarily with wholesalers. From here, the wholesalers sell to retailers who then sell to consumers.

OGIS GmbH | glassglobal Group Grafenberger Allee 277-287 40237 Düsseldorf, Germany Phone: +49 211 280733 0 Fax: +49 211 280733 22 Managing Owner: Dipl.-Ing. André Ommer Internet, Email: http://www.glassglobal.com office@glassglobal.com

Bank: Deutsche Bank Düsseldorf, Germany IBAN: DE63300700240636400400 BIX: DEUTDEDBDUE



# 17.2 ARCHITECTURAL GLASS COATINGS Distributors List

Table ARCHITECTURAL GLASS COATINGS Distributors List



A distributor is a wholesaler who assumes extra responsibility. In addition to fulfilling retailer orders, they actively sell products on behalf of the producers. From managing orders and returns to acting as a sales representative, they go beyond being the middleman between retailers and producers. They perform market analysis and are constantly searching for new opportunities to achieve peak sales performance.

A distributor focuses on a particular area and market which allows them to cultivate strong relationships with Market Players. Unlike a wholesaler, they most likely have a stronger affiliation with particular companies. Distributors have a direct responsibility to making sure products are flying off retail shelves.

For example, one distributor may work out an agreement with a popular beverage company who works with them regularly, whereas wholesalers are used on a need-by-need basis. They have the option to sell to retailers and other sellers, or directly to consumers and businesses. When working with distributors, brands have a responsibility to oversee the process and prevent retail execution errors like out of stocks and distribution voids.

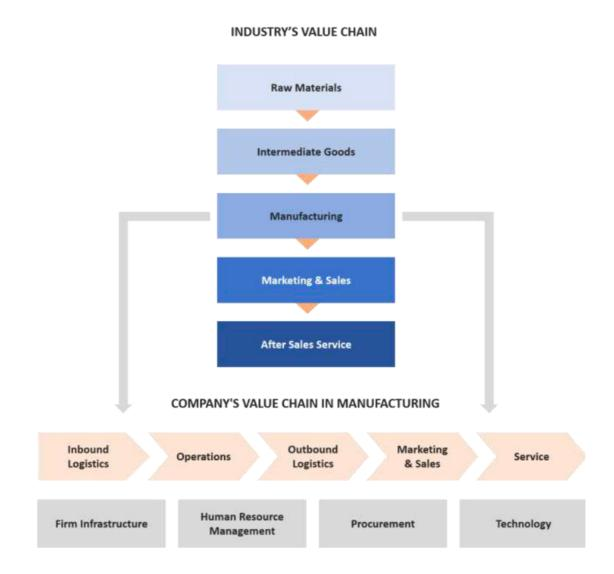
This requires setting up clear lines of communication between managers, sales teams, and distributors to ensure you get that information as clearly and quickly as possible. Brands that are on top of their game form better relationships with their distributors and open up opportunities for expansion much easier than brands that communicate on an ad hoc basis.

Managing Owner: Dipl.-Ing. André Ommer Internet, Email: http://www.glassglobal.com office@glassglobal.com Bank: Deutsche Bank Düsseldorf, Germany IBAN: DE63300700240636400400 BIX: DEUTDEDBDUE



# 17.4 ARCHITECTURAL GLASS COATINGS Supply Chain Analysis

Figure ARCHITECTURAL GLASS COATINGS Supply Chain Analysis



Managing Owner: Dipl.-Ing. André Ommer Internet, Email: http://www.glassglobal.com office@glassglobal.com

Bank: Deutsche Bank Düsseldorf, Germany IBAN: DE63300700240636400400 BIX: DEUTDEDBDUE



#### Version: June 2022

Above is just an abstract of the final study and content may vary upon current findings and changing market situation.

#### More information via:

glassglobal Group / OGIS GmbH Grafenberger Allee 277-287 40327 Düsseldorf

Mrs. Bettina Heuter Marketing Director

Email: office@glassglobal.com

Phone 0049 211 280733-0

Managing Owner: Dipl.-Ing. André Ommer Internet, Email: http://www.glassglobal.com office@glassglobal.com Bank: Deutsche Bank Düsseldorf, Germany IBAN: DE63300700240636400400 BIX: DEUTDEDBDUE